



TOTALLY DIFFERENT.



Continuing research results in steady improvements: therefore, these specifications are subject to change without notice.



Standard 6



SA2650





Soft Serve Freezer

Single Flavor

Features

Offer all the popular soft serve variations from low or non-fat ice creams to custards, yogurt and sorbet.

Freezing Cylinder

One, 3.4 quart (3.2 liter).

Mix Hopper

One, 20 quart (18.9 liter). Separate hopper refrigeration (SHR) maintains mix below 41°F (5°C) during Auto and Standby modes.

Indicator Lights

Mix Low light alerts operator to add mix. When the Mix Out light flashes, the unit shuts down automatically to prevent damage.

Electronic Controls

Softech™ is our exclusive microprocessor based master control that regulates refrigeration by measuring product viscosity to maintain consistent quality.

Standby

During long no-use periods, the standby feature maintains safe product temperatures in the mix hopper and freezing cylinder.

Digital Temperature Indicator

Hopper temperature is displayed to assure safe product temperatures. Indicator may be switched from Fahrenheit to Celsius temperature display.





Optional Cart with rear door for front mount syrup rail

Optional Top Air Discharge Chute

Rockton, Illinois 61072 800-255-0626

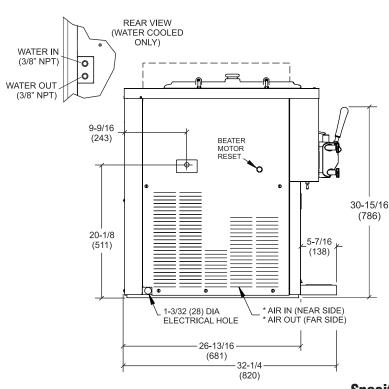
Phone 815-624-8333 Fax 815-624-8000

www.taylor-company.com e-mail: info@taylor-company.com International Office Taylor Company S.r.I. Roma, Italy

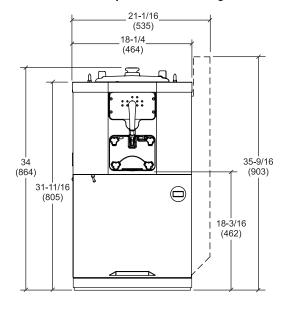
Tel: +39-06-420-12002 Fax: +39-06-420-12034 e-mail: romeoff@taylor-company.com

ISO 9001:2000 Registered Firm

C707Soft Serve Freezer



Shown with optional Air Discharge Chute



NOTE: * (AIR COOLED ONLY) FIGURES IN PARENTHESES INDICATE MILLIMETERS

Specifications Electrical lbs. kgs.

One dedicated electrical connection is required. See the Electrical chart for the proper electrical requirements. Manufactured to be permanently connected. Consult your local Taylor distributor for cord & receptacle specifications as local codes allow.

Beater Motor One, 1.5 HP.

Refrigeration System

One, 9,500 BTU/hr. R404A. Separate Hopper Refrigeration (SHR), One, 400 BTU/hr. R134a. (BTUs may vary depending on compressor used.)

Air Cooled

Minimum 6" (152 mm) on both sides and place the back of the unit against a wall to prevent recirculation of warm air. Minimum air clearances must be met to assure adequate air flow for optimum performance.

Optional air discharge chute directs heated air exhaust upwards. No clearance required on right side if air discharge chute is used.

Water Cooled

Water inlet and drain connections out rear panel 3/8" FPT. Provided with 4-1/4" (108 mm) legs, which increases height of unit.

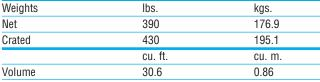
Options

- Cart with casters-height to top of hopper cover: 59-1/8" (1502 mm)
- Cone Dispenser Decals Vanilla or Flavor Burst Cone
- Hopper Locks
- Legs [increase height of unit by 4-1/4" (108 mm)]
- Syrup Rail (front mount requires special cart with rear door)
- Syrup Rail Kit (side mount)
- Top Air Discharge Chute (air cooled only)

C201 Cart Weights:

Net: 110 lbs. (49.9 kg) Crated: 143 lbs. (64.9 kg) 23.8 cu. ft. (0.67 cu.m)

Continuing research results in steady improvements; therefore, these specifications are subject to change without notice.



Dimensions	in.	mm.
Width	18-1/4	464
Depth	32-1/4	820
Height	34	864
Counter Clearance		

^{*}Designed to rest on a plastic pad directly on counter top.

Electrical	Maximum Fuse Size	Minimum Circuit Ampacity	Poles (P) Wires (W)	
208-230/60/1 Air	35	25	2P 3W	
208-230/60/1 Water	35	25	2P 3W	
208-230/60/3 Air	25	17	3P 4W	
208-230/60/3 Water	25	17	3P 4W	
220-240/50/1 Air	30	22	2P 3W	
380-415/50/3N~ Air	10	8	4P 5W	

This unit may be manufactured in other electrical characteristics. Refer to the local Taylor Distributor for availability.

(For exact electrical information, always refer to the data label of the unit.)

Bidding Specs						
Electrical: Volt			Hz		ph	
Neutral: □	Yes	□No	Cooling:	□ Air	□ Water	□NA
Ontions						



www.taylor-company.com